

2017 Data Summary

(as at April 2017)

Overview

The Generalist Pathway currently supports 312 medical officers across Queensland.

A total of 93 Fellows have completed their training with the program since its inception in 2007. *(includes 13 prevanguard trainees)*

Trainee numbers									
PGY	QHRSS	QHBMS	RG	RG Postgrad	TOTAL				
1	12		46		58				
2	30		45	8	83				
3	21		24	1	46				
4	26	3	11	4	44				
5	24	1	9		34				
6+	27	2	18		47				
	312								

QHRSS: Queensland Health Rural Scholarship Scheme
QHBMS: Queensland Health Bonded Medical Scholarship
RG: Rural Generalist trainee (no bond obligations)
RG Postgrad: Rural Generalist trainee recruited via Postgraduate entry.

Intern Position Summary

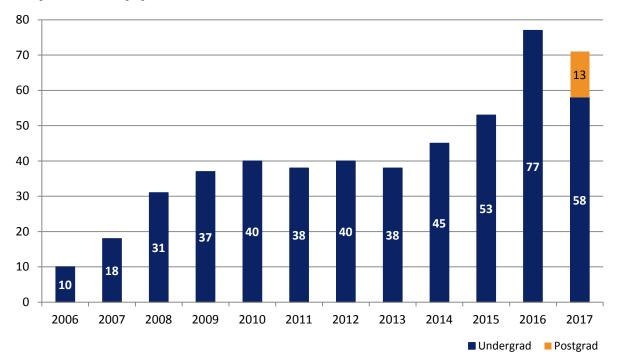
	2013	2014	2015	2016	2017	2018		
Location	Positions filled							
Bundaberg		4	7	8	5	5		
Caboolture	1	1	1	1	1	1		
Cairns	5	5	5	10	9	5		
Gold Coast				1	1	1		
Hervey Bay						2		
Ipswich	5	5	5	4	3	4		
Logan	2	2	2	2	2	2		
Mackay	8	10	10	11	4	8		
Mount Isa				5	3	5		
Nambour / SCUH	2	2	3	5	4	5		
Redcliffe	3	1	1	1	2	1		
Redland				5	5	5		
Rockhampton	1	6	8	7	2	10		
Toowoomba	7	5	6	9	10	10		
Townsville	4	5	5	7	7	7		
Intern intake total	38	46	53	77	58*	71~		
Positions offered	44	46	58	86	82	71		

* Does not include 13 postgraduate entrants

~ Placement process not yet finalised

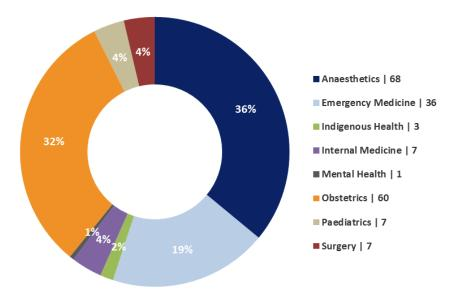
Queensland Rural Generalist Pathway

Pathway intake by year



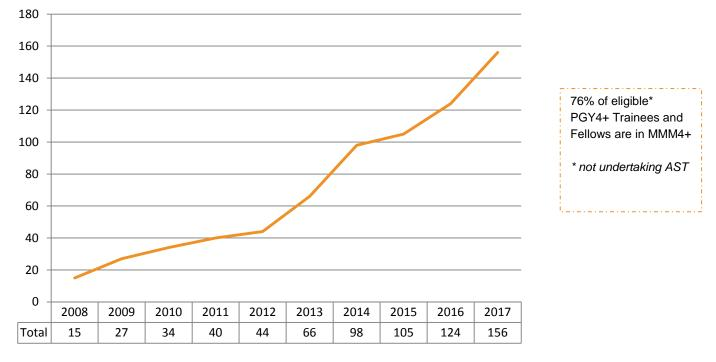
Advanced Skills by discipline

The chart below shows the breakdown of advanced skills completed by Rural Generalist Trainees / Fellows.



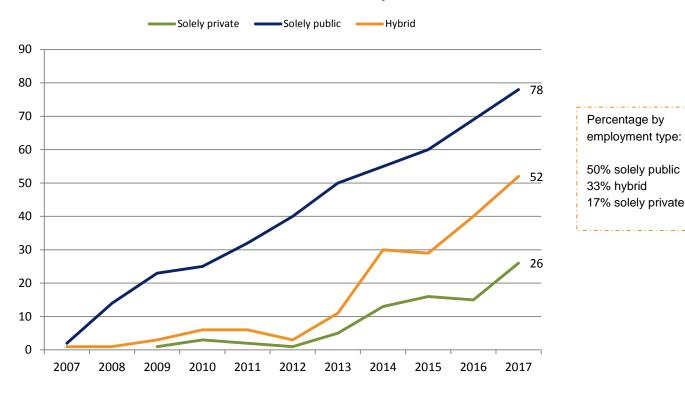
Trainees / Fellows with dual advanced skills: 26

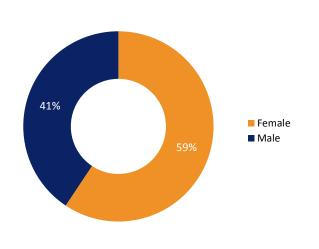
	Anaesthetics	Internal Medicine	Obstetrics	Paediatrics
Emergency Medicine	10	1	5	
Indigenous Health			1	
Internal Medicine	1			
Mental Health				1
Obstetrics	5			
Paediatrics	1		1	



PGY4+ Trainees and Fellows in Modified Monash Model (MMM) 4+

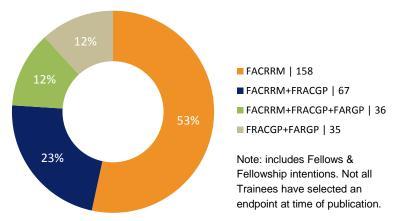
PGY4+ Trainees and Fellows in MMM4+ | Public vs Private



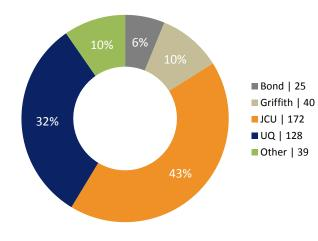


Demographics | cumulative 2007 – 2017





Trainees / Fellows by university



Trainees / Fellows by age 9% 6% 0 Under 25|23 0.25 - 34|266 0.35 - 44|80 0.45+|35